LIMITED WARRANTY

The Manufacturer warrants to the original consumer purchaser that this product as manufactured is free from defects in materials and workmanship. For a period of two (2) years from date of purchase by the original consumer purchaser, we will repair or replace, at our option, without charge for parts or labor incurred in replacing parts, any part which we find to be defective due to materials or workmanship. This Warranty is subject to the following limitations and exclusions.

- 1. This warranty does not apply to the engine. Please refer to the applicable manufacturer's warranty on these items.
- 2. Transportation charges for the movement of any power equipment unit or attachment are the responsibility of the purchaser. Transportation charges for any parts submitted for replacement under this warranty must be paid by the purchaser unless such return is requested by the manufacturer.
- 3. The Warranty period for any products used for rental or commercial purposes is limited to 45 days from the date of original purchase.
- 4. This Warranty applies only to products which have been properly assembled, adjusted, operated, and maintained in accordance with the instructions furnished. This Warranty does not apply to any product which has been subjected to alteration, misuse, abuse, improper assembly or installation, delivery damage, or to normal wear of the product.
- 5. Exclusions: Excluded from this Warranty are belts, rotating lines, rotating line adapters, normal wear, normal adjustments, standard hardware and normal maintenance.
- 6. In the event you have a claim under this Warranty, you must return the product to an authorized service dealer.

Should you have any unanswered questions concerning this Warranty, please contact: In Canada contact:

HOP Customer Service Department 1030 Stevens Creek Road Augusta, GA 30907 USA HOP Customer Service Department 5855 Terry Fox Way Mississauga, Ontario L5V 3E4

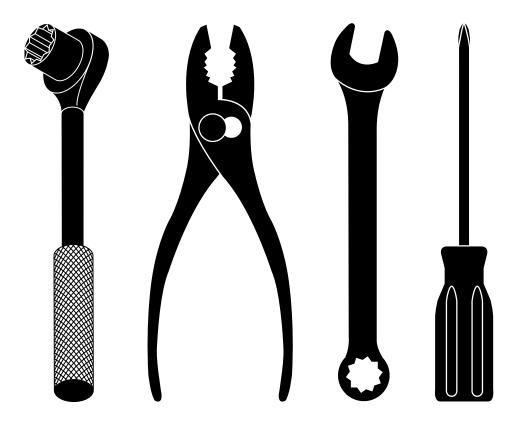
giving the model number, serial number and date of purchase of your product and the name and address of the authorized dealer from whom it was purchased.

THIS WARRANTY DOES NOT APPLY TO INCIDENTAL OR CONSEQUENTIAL DAMAGES AND ANY IMPLIED WARRANTIES ARE LIMITED TO THE SAME TIME PERIODS STATED HEREIN FOR OUR EXPRESSED WARRANTIES.

Some areas do not allow the limitation of consequential damages or limitations of how long an implied Warranty may last, so the above limitations or exclusions may not apply to you. This Warranty gives you specific legal rights, and you may have other rights which vary from locale to locale.

This is a limited Warranty within the meaning of that term as defined in the Magnuson-Moss Act of 1975.



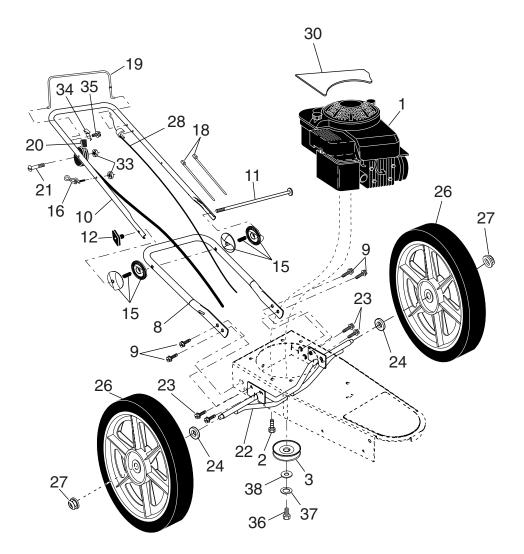


REPAIR PARTS MANUAL MODEL NUMBER PWT420 (MFG. ID. NO. 96171000203) Wheeled Weed Trimmer



SERVICE NOTES

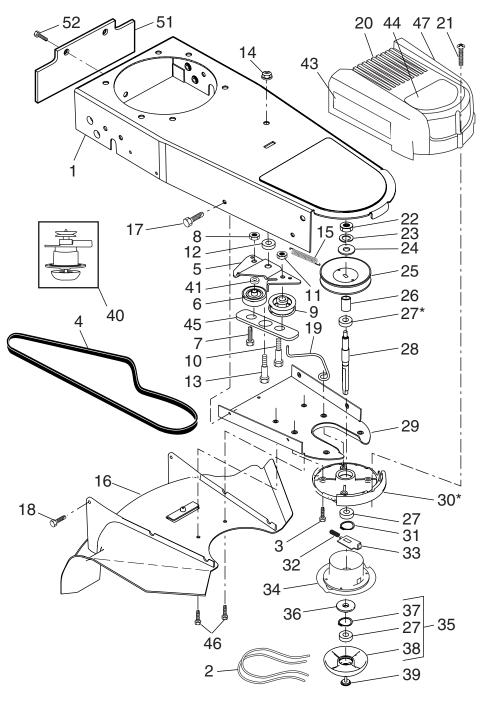
WEED TRIMMER - MODEL NUMBER **PWT420** (96171000203) PRODUCT NUMBER 961 71 00-02



2

WEED TRIMMER - MODEL NUMBER **PWT420** (96171000203) PRODUCT NUMBER 961 71 00-02

KEY NO.	PART NO.	DESCRIPTION
1		Engine, Briggs & Stratton,
		Model Number 126T02
~	500 45 04 00	(Order parts from Engine Manufacturer)
2	532 15 04-06	Bolt, Engine Mounting 3/8-16
3	532 17 94-66	Pulley, Engine (Includes Setscrew, Key #4)
8 9	532 18 67-54 532 15 00-78	Handle, Lower Screw, Hex Washer Head 5/16-18 x .75
9 10	532 18 67-55	Handle, Upper
11	532 17 09-80	Bolt, Handle
12	532 19 19-38	Knob, Handle
15	532 17 97-51	Handle Adjuster Assembly
16	532 19 47-88	Guide, Rope
18	532 06 64-26	Wire Tire
19	532 17 69-83	Control Bar
20	532 41 72-38	Throttle Control
21	532 15 87-55	Screw, Hex Washer Head
22	532 18 67-56	Axle Shaft Assembly
23	532 15 00-78	Screw, Hex Washer Head 5/16-18 x .75
24	532 05 21-60	Washer, Axle
26	532 17 02-58	Wheel, 14 x 2
27	532 40 91-48	Hex Flange Locknut 3/8-16
28	532 18 16-99	Drive Control Cable
30	532 41 25-05	Decal, Engine Cover
33	532 13 20-04	Nut
34	532 12 52-03	Bracket, Upstop
35	532 75 06-34	Screw, Thd. Roll. #10-24 x 5/8
36	532 85 10-84	Screw, Hex Head 3/8-24 x 1
37	532 85 02-63	Washer, Lock
38	532 85 10-74	Washer, Flat, Hardened
	532 18 74-78	Operator's Manual, European
	532 18 74-79	Operator's Manual, Scandanivan
	532 41 86-35	Repair Parts Manual, English



WEED TRIMMER - MODEL NUMBER **PWT420** (96171000203) PRODUCT NUMBER 961 71 00-02

WEED TRIMMER - MODEL NUMBER **PWT420** (96171000203) PRODUCT NUMBER 961 71 00-02

PRODUCT NUMBER 961 71 00-02			
KEY NO.	PART NO.	DESCRIPTION	
1	532 18 67-60	Chassis Assembly	
2	532 18 22-19	Line, Trimmer .155 diameter x 18.75 long	
3	532 17 37-15	Screw, Self-Tapping 5/16-18 x 1	
4	532 18 54-76	V-Belt	
5	532 18 67-51	Bracket, Idler	
6	532 16 60-42	Pulley, Idler, V-Groove	
7	532 17 37-16	Bolt, Hex Head 3/8-16 x 1.25	
8	532 75 15-92	Locknut, Hex 3/8-16	
9	532 16 60-43	Pulley, Idler, Flat	
10	532 16 08-29	Bolt, Shoulder	
11	532 15 55-52	Locknut 5/16-18	
12	532 17 37-17	Spacer	
13	532 17 47-19	Bolt, Shoulder	
14	532 40 91-49	Locknut, Flange	
15	532 17 38-11	Spring, Return	
16	532 18 02-68	Deflector, Bottom	
17	532 05 78-08	Screw 1/4-20 x 1/2	
18	532 17 88-48	Screw #10-24 x 3/4	
19	532 19 95-74	Belt Keeper	
20	532 17 83-90	Cover, Chassis, Top	
21	532 14 97-46	Screw #10-24 x 1-3/4	
22	873 61 06-00	Nut, Hex 3/8-24 UNF	
23	532 85 02-63	Washer, Lock 3/8	
24	819 12 12-14	Washer, Flat 3/8	
25	532 18 03-40	Pulley, Driven	
26	532 17 25-51	Spacer, Pulley	
27	532 17 45-49	Bearing	
28	532 17 25-20	Jackshaft	
29	532 18 67-52	Cover, Chassis, Bottom	
30	532 17 45-43	Spindle Housing Assembly (* Includes Upper Bearing, Key No. 27)	
31	532 17 45-81	Ring, Retaining, External, 17mm	
32	532 17 39-73	Spring, Locking Plate	
33	532 17 25-19	Locking Plate	
34	532 18 03-38	Carrier Plate Assembly	
35	532 18 22-17	Mow Ball Assembly (Includes Key Numbers 27, 37 and 38)	
36	532 17 25-16	Cover, Bearing	
37	532 17 45-80	Ring, Retaining, Internal, 40mm	
38	532 17 25-23	Mow Ball	
39	532 18 03-34	Bolt, Mow Ball	
40	532 18 03-33	Spindle Assembly, Complete (Includes Key No. 22-28 and 30-39)	
41	532 17 40-29	Spacer	
42	532 18 74-58	Decal, Safety	
43	532 17 40-42	Decal, Instruction	
44	532 18 66-00	Decal, Chassis Cover	
45	532 18 67-53	Belt Keeper, Bottom	
45	817 06 04-08	Screw, Self-Tapping	
40	532 18 22-05	Decal, Instruction	
51	532 18 22-05	Deflector, Rear	
52	532 17 88-48	Screw	
52			

NOTE: All component dimensions given in U.S. inches. 1 inch = 25.4 mm IMPORTANT: Use only Original Equipment Manufacturer (O.E.M.) replacement parts. Failure to do so could be hazardous, damage your weed trimmer and void your warranty.